



Executive PG Programme in

Data Science





Table of Contents

The Era Of Generative Al

About upGrad

Why upGrad?

Program Highlights

Faculty and Industry Experts

upGrad Learning Experience

Industry Projects

Learning Path

Executive PG Programme Curriculum

Meet the Class

Career Support

Our Alumni Work at

Career Transitions

Experience upGrad Offline

Hear from our Learners

Program Details and Admission Process

The Era Of Generative Al



Usually, this first page is reserved for "About upGrad". But the world is at the cusp of Generative AI rapidly changing the world as we know it. At upGrad, we've always believed in imparting learners the skills necessary to thrive in the fast-evolving world of technology. We are hence quite thrilled to pioneer Generative AI as an elective in **Executive** PG Programme in Data Science. With this key inclusion of Generative Al, learners will delve deeper into the fascinating realm of using Data Science to build practical applications like conversational Al chat bots, image creators, and content recommenders amongst others, to solve real-world challenges. So dive into this brave new world of Generative Al and Large Language Models with us, and watch vourself transform into a 10x Data Scientist.

updating cutting-edge topics to its curriculum. Our faculty has shaped this exciting Generative Al elective along with upGrad's industry experts, thus ensuring both academic rigour as well as incorporating the latest advancements in tech."

Dr. V. Sridhar, Head-Faculty, IIITB

As an organisation that asks professionals to stay updated with the latest skills, we had to be one of the first to teach Generative Al. With this move, we are excited to witness the impact that Generative Al will have on the future, as well as the value our learners will bring to the field with this essential skill."

Mayank Kumar, Co-founder & MD upGrad

About upGrad

upGrad has delivered over 20 million hours of learning, delivering programs by collaborating with universities across the world including Duke CE, IIIT Bangalore and Deakin Business School among others.

Online education is a fundamental disruption that will have a far-reaching impact. **upGrad** was founded taking this into consideration. upGrad is an online education platform to help individuals develop their professional potential in the most engaging learning environment.

Since its inception, upGrad has delivered over 20 million hours of learning, delivering programs by collaborating with universities across the world, including Duke CE, IIIT Bangalore and Deakin Business School among others.

upGrad is focused on helping working professionals in their bid to learn, grow and move up in their careers through a wide range of programs designed to improve their expertise.


IIITB is a renowned university offering programs specialising in data science, machine learning and artificial intelligence. The IIITB faculty includes an average of 15+ years of experience.

The faculty covers the conceptual depths of topics such as Data Science, Machine Learning and Artificial Intelligence, and Big Data Analytics. These will be complemented by industry-relevant case studies from major industry verticals by industry leaders with 8+ years of experience from upGrad's industry network.

Furthermore, our strong placement network, industry mentorship and the credibility of an Executive PG Programme will provide you with just the right push to accelerate your career in Data Science!



Why upGrad?



Program Highlights

Equivalent to NSQF (National Skill Qualification Framework) level 8

Do an Executive PG Programme from IIITB that satisfies NSQF level 8 criteria.

Executive PG Programme from IIITB and Alumni Status

Get certified by IIITB and gain alumni status on successful completion of the program.

Tools & Languages

Learn 14 + Programming Tools & Languages such as Python, Tableau, MySQL, Keras, Tensorflow and more.

5 Specialisations

Choose from 5 specialisations such as Natural Language Processing, Deep Learning, Business Intelligence/ Data Analytics, Business Analytics, Data Engineering, based on your background and career aspirations and get the learning you want.

Blended Learning

Learn with the ease and flexibility of recorded sessions as well as live sessions, designed to ensure a wholesome learning experience.

NASSCOM Future Skill Certification

India's first Executive PG Programme, validated by and recommended by NASSCOM. Avail of a participation certificate from NASSCOM on successful program completion.

Faculty and Industry Experts



Dr. Debabrata DasDirector, IIITB

Dr. Debabrata Das is Director of IIITB. He has received his PhD from IIT-KGP. His main areas of research are IoT and Wireless Access Network.



Chandrashekar Ramanathan
Dean Academics, IIITB

Prof. Chandrashekar has a PhD from Mississippi State University and experience of over 10 years in several multinational organisations.



S. Anand CEO, Gramener

An alumnus of IIT Madras, IIM Bangalore and LBS London, Anand is among the top 10 data scientists in India with 20 years of experience.



Tricha AnjaliEx-Associate Dean, IIITB

Prof. Anjali has a PhD from Georgia Institute of Technology as well as an integrated MTech (EE) from IIT Bombay.



Behzad AhmadiData Scientist Walmart Labs

An M. Tech graduate and PhD from Jersey Institute of Technology, Behzad possesses tremendous years of experience in Data Science and ML.



Kautuk Pandey Visa, Ex- Apple

Kautuk has 10+ years of experience working in Data Science. He is a seasoned professional in Big Data, AWS, Pyspark and other technologies.



Prof. G. SrinivasaraghavanProfessor, IIITB

Prof. Srinivasaraghavan has a PhD in Computer Science from IIT-K and 18 years of experience with Infosys and several other MNCs.



Rajesh SabapathySr Director, Data Science, UHG Group

Rajesh has 10+ years of experience leading Data Science teams in various domains solving complex problems using Deep Learning & ML technique.



Ujjyaini Mitra Head of Analytics, Zee5

An alumnus of McKinsey and Co, Flipkart and Bharati Airtel with over 11 years of experience.



Mirza Rahim Baig Analyst Lead, Zalando

Mirza is a veteran professional with 10+ years of experience in applications of data science, machine learning in e-commerce and healthcare.



Vishwa Mohan LinkedIn. Ex- Walmart

An alumnus of IIT Varanasi, Vishwa has 10+ years if experience working in multiple MNCs for scaling solutions.



Sajan Kedia Ex- Data Science Lead, Myntra

Sajan graduated from IIT, BHU and has tons of experience in Data Science, Big Data, Spark, Machine Learning and Natural Language Processing.



Ankit JainML Engineering Manager, Meta

An alumnus of IIT Bombay, UCB, and HBS with over 9 years of experience. Ankit has been recognised as 40 Under40 Data Scientist for 2022.





upGrad Learning Experience

^

Student Support Team

- We have a dedicated/ Student Support Team for handling your queries via email or callback requests
- This support is available 7 days a week, 24x7

Expert Feedback

- Personalised expert feedback on assignments and projects
- Regular live sessions by experts to clarify concept-related doubts

Industry Networking

- Live sessions by experts on various industry topics
- One-on-one discussion and feedback sessions with industry mentors

Industry Mentors

- Receive unparalleled guidance from industry mentors, teaching assistants and graders
- Receive one-on- one feedback on submissions and personalised feedback on improvement



upGrad BaseCamp (PRE-COVID)

- Fun-packed, informative and career building workshop sessions by industry professionals and professors
- Group activities with your peers and alumni

Q&A Forum

- Timely doubt resolution by industry experts and peers
- 100% expert-verified responses to ensure quality learning

Career Essential Soft-skills Program

- 1. Excel your personal & professional life with upGrad's Soft Skills Program
- 2. Study Three fundamental Skills Interview & Job Search, Corporate & Business Communication and Problem Solving
- 3. Get access to 40+ learner hours of soft skills content delivered by the best faculty & Industry experts

30-Hour Programming Bootcamp for Non-tech Learners

- 1. Non-tech background? No need to fear Programming anymore
- 2. A 30-hour Python Programming bootcamp, focusing on developing Basic + Intermediate Python Programming Concepts to assist non-tech learners.
- 3. A blended learning experience delivered via Interactive live sessions and assessments

Industry Projects



IMDb Movie Analysis



Uber Supply-Demand Gap



Lead Scoring



Fraud Detection



Creditworthiness of Customers



Speech Recognition



Image Captioning



Gesture Recognition



Social Media Listening



Telecom Churn

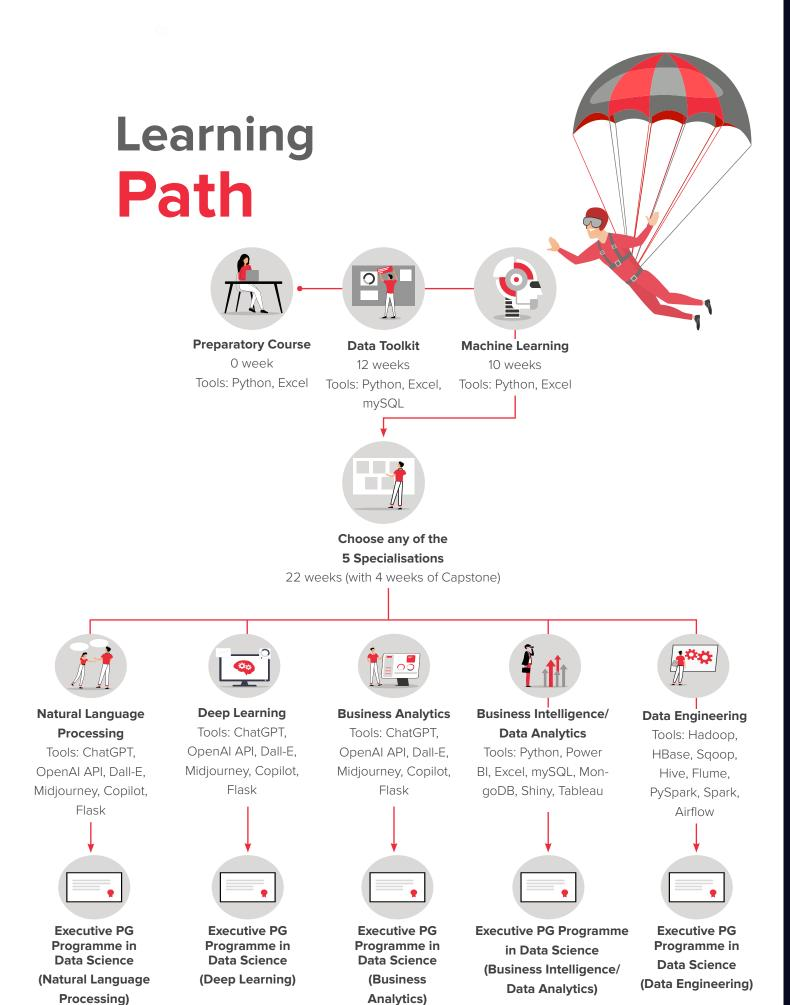


Retail Giant Sales Forecasting



And many more!





Executive PG Programme in Data Science

COMMON CURRICULUM

PRE-PROGRAM PREPARATORY CONTENT

1. DATA ANALYSIS IN EXCEL

- 1. INTRODUCTION TO EXCEL
- 2. DATA ANALYSIS IN EXCEL I: FUNCTIONS, FORMULAE, AND CHARTS
- 3. DATA ANALYSIS IN EXCEL II: PIVOTS AND LOOKUPS

Taught by one of the most renowned data scientists in the country (S.Anand, CEO, Gramener), this module takes you from a beginner-level Excel user to an almost professional user.

2. ANALYTICS PROBLEM SOLVING

- 1. THE CRISP-DM FRAMEWORK
 BUSINESS AND DATA
 UNDERSTANDING
- 2. CRISP-DM FRAMEWORK- DATA PREPARATION,MODELLING, EVALUATIONAND DEPLOYMENT

This module covers concepts of the CRISP-DM framework for business problem-solving.

COURSE 1: DATA TOOLKIT

1. INTRODUCTION TO PYTHON

- 1. UNDERSTANDING THE UPGRAD CODING CONSOLE
- Build a foundation for the most in-demand programming language of the 21st century.

2 WEEKS

- 2. BASICS OF PYTHON
- 3. DATA STRUCTURES IN PYTHON
- 4. CONTROL STRUCTURE AND FUNCTIONS IN PYTHON
- 5. OOP IN PYTHON

2. PROGRAMMING IN PYTHON

1. LOGIC AND SYNTAX BUILDING

Learn how to approach and solve logical problems using programming.

1 WEEK

- 2. DATA STRUCTURES: LISTS, STRINGS, DICTIONARIES, AND STACKS
- 3. TIME COMPLEXITY
- 4. SEARCHING AND SORTING
- 5. TWO POINTERS
- 6. RECURSION

3. PYTHON FOR DATA SCIENCE

1. INTRODUCTION TO NUMPY

2. INTRODUCTION TO MATPLOTLIB

- 3. INTRODUCTION TO PANDAS
- 4. GETTING AND CLEANING DATA

Learn how to manipulate datasets in Python using Pandas which is the most powerful library for data preparation and analysis.

1 WEEK

4. DATA VISUALISATION IN PYTHON

1. INTRODUCTION TO DATA VISUALISATION

2. DATA VISUALISATION USING SEABORN

Humans are visual learners, and hence no task related to data is complete without visualisation. Learn to plot and interpret various graphs in Python and observe how they make data analysis and drawing insights easier.

5. EXPLORATORY DATA ANALYSIS

1. DATA SOURCING

2. DATA CLEANING

3. UNIVARIATE ANALYSIS

4. BIVARIATE ANALYSIS AND MULTIVARIATE ANALYSIS

Learn how to find and analyse the patterns in the data to draw actionable insights.

1 WEEK

6. CREDIT EDA CASE STUDY

1. PROBLEM STATEMENT

2. EVALUATION RUBRIC

3. FINAL SUBMISSION

4. SOLUTION

Solve a real industry problem through the concepts learnt in exploratory data analysis.

1 WEEK

7. INFERENTIAL STATISTICS

1. BASICS OF PROBABILITY

2. DISCRETE PROBABILITY DISTRIBUTIONS

3. CONTINUOUS PROBABILITY DISTRIBUTIONS

4. CENTRAL LIMIT THEOREM

Build a strong statistical foundation and learn how to 'infer' insights from a huge population using a small sample. 1 WEEK

8. HYPOTHESIS TESTING

1. CONCEPTS OF HYPOTHESIS
TESTING - I: NULL AND
ALTERNATE HYPOTHESIS,
MAKING A DECISION, AND
CRITICAL VALUE METHOD

2. CONCEPTS OF HYPOTHESIS TESTING - II: P-VALUE METHOD AND TYPES OF ERRORS

3. INDUSTRY DEMONSTRATION
OF HYPOTHESIS TESTING:
TWO-SAMPLE MEAN AND
PROPORTION TEST, A/B
TESTING

Understand how to formulate and validate hypotheses for a population to solve real-life business problems.

9. DATA ANALYSIS USING SQL

1. DATABASE DESIGN

2. DATABASE CREATION IN MYSQL WORKBENCH

3. QUERYING IN MYSQL

4. JOINS AND SET OPERATIONS

Data in companies is definitely not stored in excel sheets! Learn the fundamentals of databases and extract information from RDBMS using the structured query language. 1 WEEK

10. ADVANCED SQL & BEST PRACTICES

1. WINDOW FUNCTIONS

2. CASE STATEMENTS, STORED ROUTINES AND CURSORS

3. QUERY OPTIMISATION AND BEST PRACTICES

4. PROBLEM-SOLVING USING SQL

Apply advanced SQL concepts like windowing and procedures to derive insights from data and answer pertinent business questions.

1 WEEK

11. SQL ASSIGNMENT: RSVP MOVIES

1. PROBLEM STATEMENT

2. EVALUATION RUBRIC

3. FINAL SUBMISSION

4. SOLUTION

In this assignment, you will work on a movies dataset using SQL to extract exciting insights.

1 WEEK

COURSE 2 - MACHINE LEARNING I

1. LINEAR REGRESSION

1. SIMPLE LINEAR REGRESSION

2. SIMPLE LINEAR REGRESSION IN PYTHON

3. MULTIPLE LINEAR REGRESSION

4. MULTIPLE LINEAR REGRESSION IN PYTHON

5. INDUSTRY RELEVANCE OF LINEAR REGRESSION

Venture into the machine learning community by learning how one variable can be predicted using several other variables through a housing dataset where you will predict the prices of houses based on various factors. 2 WEEKS

2. LINEAR REGRESSION ASSIGNMENT

1. PROBLEM STATEMENT

2. EVALUATION RUBRIC

3. FINAL SUBMISSION

4. SOLUTION

Build a model to understand the factors on which the demand for bike-sharing systems vary on and help a company optimise its revenue. 1 WEEK

3. LOGISTIC REGRESSION

1. UNIVARIATE LOGISTIC REGRESSION

2. MULTIVARIATE LOGISTIC REGRESSION: MODEL BUILDING AND EVALUATION

3. LOGISTIC REGRESSION: INDUSTRY APPLICATIONS

Learn your first binary classification technique by determining which telecom operator customers are likely to churn versus those who are not to help the business retain customers.

2 WEEKS

4. CLASSIFICATION USING DECISION TREES

1. INTRODUCTION TO DECISION TREES

2. ALGORITHMS FOR DECISION TREES CONSTRUCTION

3. HYPERPARAMETER TUNING IN DECISION TREES

Learn how the human decision-making process can be replicated using a decision tree and tune it to suit your needs.

1 WEEK

5. UNSUPERVISED LEARNING: CLUSTERING

1. INTRODUCTION TO CLUSTERING

2. K-MEANS CLUSTERING

3. HIERARCHICAL CLUSTERING

4. OTHER FORMS OF CLUSTERING: K-MODE, K-PROTOTYPE, DB SCAN

Learn how to group elements into different clusters when you don't have any pre-defined labels to segregate them through K-means clustering, hierarchical clustering, and more.

6. BASICS OF NLP AND TEXT MINING

1. REGEX AND INTRODUCTION TO NLP

2. BASIC LEXICAL PROCESSING

3. ADVANCED LEXICAL PROCESSING

Do you get annoyed by the constant spam in your mailbox? Wouldn't it be nice if we had a program to check your spelling? In this module learn how to build a spell checker & spam detector using techniques like phonetic hashing, bag-ofwords, TF-IDF, etc.

1 WEEK

5. BUSINESS PROBLEM SOLVING

1. INTRODUCTION TO BUSINESS PROBLEM SOLVING

2. BUSINESS PROBLEM SOLVING: CASE STUDY DEMONSTRATIONS

Learn how to approach open-ended realworld problems using data as a lever to draw actionable insights. 1 WEEK

7. CASE STUDY: LEAD SCORING

1. PROBLEM STATEMENT

2. EVALUATION RUBRIC

3. FINAL SUBMISSION

4. SOLUTION

Help the Sales team of your company identify which leads are worth pursuing through this classification case study.

SPECIALISATION: DEEP LEARNING

COURSE 3 - MACHINE LEARNING II

1. BAGGING & RANDOM FOREST

- 1. POPULAR ENSEMBLES
- 2. INTRODUCTION TO RANDOM FORESTS
- 3. FEATURE IMPORTANCE IN RANDOM FORESTS
- 4. RANDOM FORESTS IN PYTHON

Learn how powerful ensemble algorithms can improve your classification models by building random forests from decision trees.

1 WEEK

2. BOOSTING

- 1. INTRODUCTION TO BOOSTING AND ADABOOST
- 2. GRADIENT BOOSTING

Learn about ensemble modelling through bagging and boosting and, understand how weak algorithms can be transformed into stronger ones. 1 WEEK

3. MODEL SELECTION & GENERAL ML TECHNIQUES

- 1. PRINCIPLES OF MODEL SELECTION
- 2. MODEL EVALUATION
- 3. MODEL SELECTION: BEST PRACTICES

Learn the pros and cons of simple and complex models and the different methods for quantifying model complexity, along with general machine learning techniques like feature engineering, model evaluation, and many more.

1 WEEK

4. PRINCIPAL COMPONENT ANALYSIS

- 1. PRINCIPAL COMPONENT ANALYSIS AND SINGULAR VALUE DECOMPOSITION
- 2. PRINCIPAL COMPONENT ANALYSIS IN PYTHON

Understand important concepts related to dimensionality reduction, the basic idea and the learning algorithm of PCA, and its practical applications on supervised and unsupervised problems.

5. ADVANCED REGRESSION

1. GENERALISED LINEAR REGRESSION

2. REGULARISED REGRESSION

In this module, take a more advanced look at regression models and learn the concepts related to regularisation. 1 WEEK

6. TIME SERIES FORECASTING (OPTIONAL)

1. INTRODUCTION TO TIME SERIES AND ITS COMPONENTS

2. WORKING WITH STATIONARY TIME SERIES

3. END-TO-END ANALYSIS OF TIME SERIES

In this module, you will learn how to analyse **O WEEK** and forecast a series that varies with time.

7. ADVANCED ML CASE STUDY

1 WEEK

1. PROBLEM STATEMENT

2. EVALUATION RUBRIC

3. FINAL SUBMISSION

4. SOLUTION

Build a regularized regression model to understand the most important variables to predict house prices in Australia.

COURSE 4 - ADVANCED MACHINE LEARNING AND DEEP LEARNING

1. INTRODUCTION TO NEURAL NETWORKS AND ANN

1. STRUCTURE OF NEURAL NETWORKS

2. FEED FORWARD IN NEURAL NETWORKS

3. BACKPROPAGATION IN NEURAL NETWORKS

4. MODIFICATIONS TO NEURAL NETWORKS

5. HYPERPARAMETER TUNING IN NEURAL NETWORKS

Learn the most sophisticated and cuttingedge technique in machine learning -Artificial Neural Networks or ANNs. 2 WEEKS

^{*}The Curriculum is subject to change as per the inputs from university or industry experts

2. CONVOLUTIONAL NEURAL NETWORKS

1. INTRODUCTION TO CONVOLUTIONAL NEURAL NETWORKS

Learn the basics of CNN and OpenCV and how to classify image data using various architectures which you will then implement using Python and Keras. 1 WEEK

- 2. BUILDING CNNS WITH PYTHON AND KERAS
- 3. CNN ARCHITECTURES AND TRANSFER LEARNING
- 4. STYLE TRANSFER AND OBJECT DETECTION

3. CONVOLUTIONAL NEURAL NETWORKS -INDUSTRY APPLICATIONS

1. INDUSTRY DEMONSTRATION: USING CNNS WITH FLOWERS IMAGES Apply CNNs to Computer Vision tasks like detecting anomalies in chest X-Ray scans.

1 WEEK

2. INDUSTRY DEMONSTRATION: USING CNNS WITH X-RAY IMAGES

4. OBJECT DETECTION & IMAGE SEGMENTATION

1. FUNDAMENTALS OF OBJECT DETECTION

Learn the applications of DL in computer vision through industry-relevant detection algorithms such as RCNNs, YOLO and SSD.

- 2. REGION-BASED DETECTORS
- 3. ONE-SHOT DETECTORS
- 4. CUSTOM OBJECT DETECTION
- 5. SEMANTIC SEGMENTATION

5. RECURRENT NEURAL NETWORKS (OPTIONAL)

- 1. WHAT MAKES A NEURAL NETWORK RECURRENT
- 2. VARIANTS OF RNNS:
 BIDIRECTIONAL RNNS AND
 LSTMS
- 3. BUILDING RNNS IN PYTHON

Ever wondered what goes behind machine translation, sentiment analysis, and speech recognition? Learn how RNN helps in areas having sequential data like text, speech, videos, and a lot more.

1 WEEK

6. GESTURE RECOGNITION

- 1. TWO ARCHITECTURES: 3D CONVS AND CNN-RNN STACK
- 2. UNDERSTANDING GENERATORS
- 3. STARTER CODE WALKTHROUGH
- 4. PROBLEM STATEMENT AND FINAL SUBMISSION

Make a Smart TV system which can control the TV with the user's hand gestures as the remote control

COURSE 5 - GENERATIVE AI

1 WEEK 1. "FUNDAMENTALS OF TRANSFORMERS ARCHITECTURE, GENERATIVE AI, CHATGPT & PROMPT ENGINEERING USING NON **REASONING, CHAIN OF THOUGHT & ADVANCED TECHNIQUES**" 1 WEEK 2. PRODUCT DEVELOPMENT USING OPENAL APIS, FINE TUNING USING STAR TECHNIQUE IN **PYTHON** 3. INTEGRATING SPEECH USING WHISPER API 1 WEEK AND APPLICATION DEPLOYMENT USING FLASK 4. "FUNDAMENTALS OF DESIGN. 1 WEEK PHOTOGRAPHY, PRODUCT DEVELOPMENT **USING STABLE DIFFUSION IN PYTHON** & CREATE PIXXELCRAFT AI TO ENABLE **FAST-TRACK DIGITISATION FOR OFFLINE** E-COMMERCE BUSINESSES BY GENERATING HIGH-QUALITY IMAGES AI FOR A LARGE PRODUCT PORTFOLIO" 1 WEEK 5. "APPLICATIONS OF LLMS IN DATA SCIENCE PROJECTS & AUTOMATING NEWS **RECOMMENDATION USING GPT3 AND COPILOT** POWERED MACHINE LEARNING APPLICATIONS OF LLMS" 1 WEEK 6. INTERVIEW GYNIE AI: CHATBOT DEVELOPMENT **PROJECT**

COURSE 6 - CAPSTONE PROJECT

CAPSTONE PROJECT

- 1. AN OVERVIEW OF THE DOMAIN AND ASSOCIATED CONCEPTS
- 2. PROBLEM STATEMENT
- 3. EVALUATION RUBRIC
- 4. MID SUBMISSION
- 5. FINAL SUBMISSION
- 6. SOLUTION

Choose from a range of real-world industry-woven projects on advanced topics like Recommendation Systems, Fraud Detection, Emotion Detection from faces, Social Media Listening, and Speech Recognition among many others.

4 WEEKS

SPECIALISATION: NATURAL LANGUAGE PROCESSING

COURSE 3 - MACHINE LEARNING II

1. BAGGING & RANDOM FOREST

- 1. POPULAR ENSEMBLES
- 2. INTRODUCTION TO RANDOM FORESTS
- 3. FEATURE IMPORTANCE IN RANDOM FORESTS
- 4. RANDOM FORESTS IN PYTHON

Learn how powerful ensemble algorithms can improve your classification models by building random forests from decision trees.

1 WEEK

2. BOOSTING

- 1. INTRODUCTION TO BOOSTING AND ADABOOST
- 2. GRADIENT BOOSTING

Learn about ensemble modelling through bagging and boosting, and understand how weak algorithms can be transformed into stronger ones.

3. MODEL SELECTION & GENERAL ML TECHNIQUES

1. PRINCIPLES OF MODEL SELECTION

2. MODEL EVALUATION

3. MODEL SELECTION: BEST PRACTICES

Learn the pros and cons of simple and complex models and the different methods for quantifying model complexity, along with general machine learning techniques like feature engineering, model evaluation, and many more.

1 WEEK

4. PRINCIPAL COMPONENT ANALYSIS

1. PRINCIPAL COMPONENT ANALYSIS AND SINGULAR VALUE DECOMPOSITION

2. PRINCIPAL COMPONENT ANALYSIS IN PYTHON

Understand important concepts related to dimensionality reduction, the basic idea and the learning algorithm of PCA, and its practical applications on supervised and unsupervised problems. 1 WEEK

5. ADVANCED REGRESSION

1. GENERALISED LINEAR REGRESSION

2. REGULARISED REGRESSION

In this module, take a more advanced look at regression models and learn the concepts related to regularisation.

1 WEEK

6. TIME SERIES ANALYSIS (OPTIONAL)

1. INTRODUCTION TO TIME SERIES AND ITS COMPONENTS

2. WORKING WITH STATIONARY TIME SERIES

3. END-TO-END ANALYSIS OF TIME SERIES

In this module, you will learn how to analyse and forecast a series that varies with time.

2 WEEKS

7. ADVANCED ML CASE STUDY

1. PROBLEM STATEMENT

2. EVALUATION RUBRIC

3. FINAL SUBMISSION

4. SOLUTION

Build a regularised regression model to understand the most important variables to predict house prices in Australia. 1 WEEK

COURSE 4 - ADVANCED MACHINE LEARNING AND NATURAL LANGUAGE PROCESSING

1. NEURAL NETS FOR NLP

1. UNDERSTANDING NEURAL NETWORKS

2. LOSS FUNCTIONS AND BACK PROPAGATION

3. UNDERSTANDING TENSORFLOW

4. CASE STUDY: IMDB MOVIE REVIEW CLASSIFICATION

Learn the most sophisticated and cuttingedge technique in machine learning -Artificial Neural Networks or ANNs. 1 WEEK

2. SYNTACTIC PROCESSING

1. INTRODUCTION TO SYNTACTIC PROCESSING

2. PARSING

3. INFORMATION EXTRACTION

4. CONDITIONAL RANDOM FIELDS

Learn how to analyse the syntax or the grammatical structure of sentences using POS tagging and Dependency parsing.

3. SYNCTACTIC PROCESSING

1. PROBLEM STATEMENT

2. EVALUATION RUBRIC

3. FINAL SUBMISSION

4. SOLUTION

Use the techniques such as POS tagging and Dependency parsing to extract information from unstructured text data.

1 WEEK

4. SEMANTIC PROCESSING

1. INTRODUCTION TO SEMANTIC PROCESSING

2. DISTRIBUTIONAL SEMANTICS

3. INDUSTRY APPLICATIONS OF DISTRBUTIONAL SEMANTICS

4. TOPIC MODELLING

Learn the most interesting area in the field of NLP and understand different techniques like word-embeddings and topic modelling to build an application that extracts opinions about socially relevant issues.

2 WEEKS

5. APPLIED DL IN NLP

1. INTRODUCTION TO MACHINE TRANSLATION

2. ATTENTION-BASED NMT MODEL

3. CUSTOM MODEL BUILDING IN TENSORFLOW

Apply the concepts of DL in natural language processing problems through encoder-decoder architecture and NMTs, and implement them in TensorFlow.

1 WEEK

6. CASE STUDY: AUTOMATIC TICKET CLASSIFICATION

1. PROBLEM STATEMENT

2. EVALUATION RUBRIC

3. FINAL SUBMISSION

4. SOLUTION

Categorise support tickets with the help of Unsupervised learning and Topic modelling.

COURSE 5 - GENERATIVE AI

1. "FUNDAMENTALS OF TRANSFORMERS ARCHITECTURE, GENERATIVE AI, CHATGPT & PROMPT ENGINEERING USING NON REASONING, CHAIN OF THOUGHT & ADVANCED TECHNIQUES"	1 WEEK
2. PRODUCT DEVELOPMENT USING OPENAI APIS, FINE TUNING USING STAR TECHNIQUE IN PYTHON	1 WEEK
3. INTEGRATING SPEECH USING WHISPER API AND APPLICATION DEPLOYMENT USING FLASK	1 WEEK
4. "FUNDAMENTALS OF DESIGN, PHOTOGRAPHY, PRODUCT DEVELOPMENT USING STABLE DIFFUSION IN PYTHON & CREATE PIXXELCRAFT AI TO ENABLE FAST-TRACK DIGITISATION FOR OFFLINE E-COMMERCE BUSINESSES BY GENERATING HIGH-QUALITY IMAGES AI FOR A LARGE PRODUCT PORTFOLIO"	1 WEEK
5. "APPLICATIONS OF LLMS IN DATA SCIENCE PROJECTS & AUTOMATING NEWS RECOMMENDATION USING GPT3 AND COPILOT POWERED MACHINE LEARNING APPLICATIONS OF LLMS"	1 WEEK
6. INTERVIEW GYNIE AI: CHATBOT DEVELOPMENT PROJECT	1 WEEK

COURSE 6 - CAPSTONE PROJECT

1. CAPSTONE PROJECT

- 1. AN OVERVIEW OF THE DOMAIN AND ASSOCIATED CONCEPTS
- 2. PROBLEM STATEMENT
- 3. EVALUATION RUBRIC
- 4. MID SUBMISSION

Choose from a range of real-world industry-woven projects on advanced topics like Recommendation Systems, Fraud Detection, Emotion Detection from faces, Social Media Listening, and Speech Recognition among many others.

4 WEEKS

SPECIALISATION: BUSINESS ANALYTICS

COURSE 3 - ADVANCED MACHINE LEARNING

1. BAGGING & RANDOM FOREST

- 1. POPULAR ENSEMBLES
- 2. INTRODUCTION TO RANDOM FORESTS
- 3. FEATURE IMPORTANCE IN RANDOM FORESTS
- 4. RANDOM FORESTS IN PYTHON

Learn how powerful ensemble algorithms can improve your classification models by building random forests from decision trees.

1 WEEK

2. MODEL SELECTION & GENERAL ML TECHNIQUES

- 1. PRINCIPLES OF MODEL SELECTION
- 2. MODEL BUILDING AND EVALUATION
- 3. FEATURE ENGINEERING
- 4. CLASS IMBALANCE

Learn the pros and cons of simple and complex models and the different methods for quantifying model complexity, along with general machine learning techniques like feature engineering, model evaluation, and many more.

2 WEEKS

3. TIME SERIES FORECASTING

1. INTRODUCTION TO TIME SERIES AND ITS COMPONENTS In this module, you will learn how to analyse and forecast a series that varies with time.

2 WEEKS

1 WEEK

- 2. SMOOTHING TECHNIQUES
- 3. INTRODUCTION TO AR MODELS
- 4. BUILDING AR MODELS

4. MODEL SELECTION CASE STUDY

1. PROBLEM STATEMENT

2. EVALUATION RUBRIC

3. FINAL SUBMISSION

4. SOLUTION

Apply your business acumen to the newly learnt machine learning techniques, and select the right model most appropriate for a provided business scenario.

COURSE 4 - DATA VISUALISATION AND STORYTELLING

1. VISUALISATION USING TABLEAU

1. DATA EXPLORATION IN TABLEAU

2. VISUALISING AND ANALYSING DATA IN TABLEAU WITH BASIC PLOTS

Learn basic visualisation techniques using the most in-demand visualisation tool in the industry.

2. ADVANCED EXCEL

1. EXCEL FUNCTIONS

2. DATA ANALYSIS IN EXCEL

3. ADVANCED TOOLS AND VISUALISATIONS

Learn the advanced concepts in Excel and start to perform data analysis like a pro!

1 WEEK

3. VISUALISATION USING POWERBI

1. POWERBI: INTRODUCTION AND SETUP

Take your visualisation game a step forward by understanding how to operate PowerBl.

1 WEEK

2. VISUALISING AND ANALYSING DATA IN POWERBI

3. DATA TRANSFORMATIONS USING POWERBI

4. STRUCTURED PROBLEM SOLVING USING FRAMEWORKS

1. INTRODUCTION TO STRUCTURED PROBLEM SOLVING

Learn how to attack a business problem using various structured frameworks like 5W, 5WHYs, and SPIN.

- 2. INTERVIEWING AND FRAMEWORKS I: 5W AND 5WHYS
- 3. INTERVIEWING AND FRAMEWORKS II: SPIN
- 4. INDUSTRY DEMONSTRATIONS ON FRAMEWORKS
- 5. UNDERSTANDING BUSINESS MODEL CANVAS AND ISSUE TREE FRAMEWORK
- 6. INDUSTRY DEMONSTRATIONS ON ISSUE TREE FRAMEWORK
- 7. SPECIALISED FRAMEWORKS FOR BUSINESS PROBLEMS: 7PS, 5CS, ETC.

5. DATA STORYTELLING

- 1. INTRODUCTION TO DATA STORYTELLING
- 2. COMPONENTS OF A
 GOOD STORY WITH
 DATA UNDERSTANDING
 YOUR STAKEHOLDER AND
 STAKEHOLDER EMPATHY,
 LEVELS OF DETAILS FOR
 DIFFERENT STAKEHOLDERS
 CXO/LEADERSHIP VS TEAM
 PRESENTATIONS, VISUALS,
 ETC.
- 3. GOLDEN RULES FOR DATA STORYTELLING

Learn how to effectively strategise, communicate, and fine-grain your data analysis projects and understand how to optimally present your findings to technical and non-technical stakeholders and upgrade your storytelling skills.

1 WEEK

6. AIRBNB CASE STUDY

- 1. PROBLEM STATEMENT
- 2. EVALUATION RUBRIC
- 3. FINAL SUBMISSION
- 4. SOLUTION

Use your newly learnt UI tools skills to analyse an AirBnB dataset to make important business decisions. But the analysis is just a small part; can you also effectively present it using Data Storytelling to the right stakeholders?

COURSE 5 - GENERATIVE AI

1. "FUNDAMENTALS OF TRANSFORMERS ARCHITECTURE, GENERATIVE AI, CHATGPT & PROMPT ENGINEERING USING NON REASONING, CHAIN OF THOUGHT & ADVANCED TECHNIQUES"	1 WEEK
2. PRODUCT DEVELOPMENT USING OPENAI APIS, FINE TUNING USING STAR TECHNIQUE IN PYTHON	1 WEEK
3. INTEGRATING SPEECH USING WHISPER API AND APPLICATION DEPLOYMENT USING FLASK	1 WEEK
4. "FUNDAMENTALS OF DESIGN, PHOTOGRAPHY, PRODUCT DEVELOPMENT USING STABLE DIFFUSION IN PYTHON & CREATE PIXXELCRAFT AI TO ENABLE FAST-TRACK DIGITISATION FOR OFFLINE E-COMMERCE BUSINESSES BY GENERATING HIGH-QUALITY IMAGES AI FOR A LARGE PRODUCT PORTFOLIO"	1 WEEK
5. "APPLICATIONS OF LLMS IN DATA SCIENCE PROJECTS & AUTOMATING NEWS RECOMMENDATION USING GPT3 AND COPILOT POWERED MACHINE LEARNING APPLICATIONS OF LLMS"	1 WEEK
6. INTERVIEW GYNIE AI: CHATBOT DEVELOPMENT PROJECT	1 WEEK

COURSE 6 - CAPSTONE PROJECT

1. CAPSTONE PROJECT

- 1. POWER BI OPTIONAL
- 2. AN OVERVIEW OF THE DOMAIN AND ASSOCIATED CONCEPTS
- Solve an end-to-end real-life industry problem from a wide variety of domains.

4 WEEKS

- 3. PROBLEM STATEMENT
- 4. EVALUATION RUBRIC
- 5. MID SUBMISSION
- 6. FINAL SUBMISSION
- 7. SOLUTION

SPECIALISATION: BUSINESS INTELLIGENCE / DATA ANALYTICS

COURSE 3: ADVANCED DBS AND BIG DATA ANALYTICS

1. DATA MODELLING

- 1. DATABASE DESIGN RECAP
- 2. BUILDING BLOCKS OF DATA MODELLING
- 3. PROBLEM SOLVING USING DATA MODELLING
- 4. DATA MODELLING: OPTIONAL ASSIGNMENT

In this module, you will learn and use data modelling on a dataset to solve a business problem. 1 WEEK

2. ADVANCED SQL AND BEST PRACTICES

- 1. WINDOW FUNCTIONS
- 2. CASE STATEMENTS, STORED ROUTINES, AND CURSORS
- 3. QUERY OPTIMISATION AND BEST PRACTICES
- 4. PROBLEM SOLVING USING SQL

Apply advanced SQL concepts like windowing and procedures to derive insights from data and answer pertinent business questions.

3. INTRODUCTION TO BIG DATA AND CLOUD

1. BIG DATA AND CLOUD COMPUTING

2. AMAZON WEB SERVICES

3. BIG DATA STORAGE AND PROCESSING - HADOOP

4. EMR CLUSTER IN AWS

Understand the basics of big data and cloud and learn to work with an EMR cluster on a cloud-based service.

1 WEEK

4. ANALYTICS USING SPARK

1. EXPLORATORY DATA
ANALYSIS WITH PYSPARK

2. PREDICTIVE ANALYSIS WITH SPARK MLLIB

Use PySpark to do EDA and Predictive Analysis using Spark's ML library.

2 WEEKS

5. BIG DATA CASE STUDY

1. PROBLEM STATEMENT

2. EVALUATION RUBRIC

3. FINAL SUBMISSION

4. SOLUTION

Use your analytics skills to work on a large dataset in the cloud to solve an industry problem.

1 WEEK

COURSE 4 - DATA VISUALISATION AND STORYTELLING

1. VISUALISATION USING TABLEAU

1. DATA EXPLORATION IN TABLEAU

Learn basic visualisation techniques using the most in-demand visualisation tool in the industry. 1 WEEK

2. VISUALISING AND ANALYSING DATA IN TABLEAU WITH BASIC PLOTS

2. ADVANCED EXCEL

1. EXCEL FUNCTIONS

Learn the advanced concepts in Excel and start to perform data analysis like a pro!

1 WEEK

2. DATA ANALYSIS IN EXCEL

3. ADVANCED TOOLS AND VISUALISATIONS

3. VISUALISATION USING POWERBI

1. POWERBI: INTRODUCTION AND SETUP

Take your visualisation game a step forward by understanding how to operate PowerBI.

1 WEEK

2. VISUALISING AND ANALYSING DATA IN POWERBI

3. DATA TRANSFORMATIONS USING POWERBI

4. STRUCTURED PROBLEM SOLVING USING FRAMEWORKS

1. INTRODUCTION TO STRUCTURED PROBLEM SOLVING

Learn how to attack a business problem using various structured frameworks like 5W, 5WHYs, and SPIN.

1 WEEK

2. INTERVIEWING AND FRAMEWORKS - I: 5W AND 5WHYS

3. INTERVIEWING AND FRAMEWORKS - II: SPIN

4. INDUSTRY DEMONSTRATIONS ON FRAMEWORKS

5. UNDERSTANDING BUSINESS MODEL CANVAS AND ISSUE TREE FRAMEWORK

6. INDUSTRY DEMONSTRATIONS ON ISSUE TREE FRAMEWORK

7. SPECIALIZED FRAMEWORKS FOR BUSINESS PROBLEMS: 7PS, 5CS, ETC.

5. DATA STORYTELLING

- 1. INTRODUCTION TO DATA STORYTELLING
- 2. COMPONENTS OF A
 GOOD STORY WITH
 DATA UNDERSTANDING
 YOUR STAKEHOLDER AND
 STAKEHOLDER EMPATHY,
 LEVELS OF DETAILS FOR
 DIFFERENT STAKEHOLDERS
 CXO/LEADERSHIP VS TEAM
 PRESENTATIONS, VISUALS,
 ETC.

3. GOLDEN RULES FOR DATA STORYTELLING

Learn how to effectively strategise, communicate, and fine-grain your data analysis projects and understand how to optimally present your findings to technical and non-technical stakeholders and upgrade your storytelling skills.

1 WEEK

6. AIRBNB CASE STUDY

- 1. PROBLEM STATEMENT
- 2. EVALUATION RUBRIC
- 3. FINAL SUBMISSION
- 4. SOLUTION

Use your newly learnt UI tools skills to analyse an AirBnB dataset to make important business decisions. But the analysis is just a small part; can you also effectively present it using Data Storytelling to the right stakeholders?

1 WEEK

1 WEEK

COURSE 5: ADVANCED PROBLEM SOLVING AND PROGRAMMING

1. DATA STRUCTURES - SETS, DICTIONARIES, STACKS, QUEUES

1. IN-BUILT DATA STRUCTURES

Learn user-defined data structures -Stack, Queue, and Trees in Python that help in

advanced data manipulation.

2. STACK

3. QUEUE

4. TREES

*The Curriculum is subject to change as per the inputs from university or industry experts

2. SEARCHING AND SORTING

1. SEARCHING

Learn most fundamental searching and sorting algorithms and design techniques

1 WEEK

2. SORTING

3. TWO POINTERS

3. ALGORITHM ANALYSIS + RECURSION

1. ALGORITHM ANALYSIS

2. TIME AND SPACE COMPLEXITY

3. RECURSION

Learn how to assess the efficiency of your code using algorithm analysis techniques and learn to write recursive algorithms

1 WEEK

4. ADVANCED DATABASE PROGRAMMING USING PANDAS

1. ADVANCED DATA WRANGLING

WITH PANDAS - I

2. ADVANCED DATA WRANGLING WITH PANDAS - II

Learn and implement advanced wrangling functions and techniques in Pandas related to date-time, multi-columns aggregation, hierarchical indexing, and more.

1 WEEK

5. PYTHON & SQL LAB

1. SQL: TIMED TEST + ASSIGNMENT

2. PYTHON: TIMED TESTS I & II

3. VIDEO SUBMISSION

In this competitive assignment, you will solve a variety of programming questions in both SQL and Python in a timed environment. You will also demonstrate one of the questions through a video submission to help improve your interviewing skills.

2 WEEKS

COURSE 6 - CAPSTONE PROJECT

1. CAPSTONE PROJECT

1. AN OVERVIEW OF THE DOMAIN AND ASSOCIATED CONCEPTS

Solve an end-to-end real-life industry problem from a wide variety of domains.

4 WEEKS

- 2. PROBLEM STATEMENT
- 3. EVALUATION RUBRIC
- 4. MID SUBMISSION
- 5. FINAL SUBMISSION
- 6. SOLUTION

SPECIALISATION: DATA ENGINEERING

COURSE 3: DATA ENGINEERING - I

1. DATA MANAGEMENT AND RELATIONAL DATABASE MODELLING

1. ENTERPRISE DATA MANAGEMENT

2. RELATIONAL DATABASE MODELLING

3. NORMAL FORMS AND ER DIAGRAMS

Understand the concepts of Data Management and learn to model data from a Relational Database. 1 WEEK

2. INTRODUCTION TO BIG DATA(OPTIONAL)

1. 4VS OF BIG DATA

2. BIG DATA: INDUSTRY CASE STUDIES

This module you will learn what big data is, its various characteristics, and its determining factors. You will also get an idea of the various sources of big data and the wide range of big data applications in different industries such as retail, healthcare, and finance.

O WEEK

3. INTRODUCTION TO CLOUD AND AWS SETUP

1. INTRODUCTION TO CLOUD

Understand what is cloud and setup your AWS account which will be required during the program.

1 WEEK

2. AWS SETUP

4. INTRODUCTION TO HADOOP AND MAPREDUCE PROGRAMMING

1. CONCEPTS RETAILED TO DISTRIBUTED COMPUTING

Understand the world of distributed data processing and storage with Hadoop. Learn to write MapReduce jobs in Python.

1 WEEK

2. HADOOP DISTRIBUTED FILE SYSTEM

3. MAPREDUCE PROGRAMMING IN PYTHON

5. ASSIGNMENT (OPTIONAL)

1. INTRODUCTION, PROBLEM STATEMENT AND GRADING RUBRICS

Solve an assignment to brush up on the skills **O WEEK** learnt so far.

6. NOSQL DATABASES AND APACHE HBASE NOSQL DATABASES AND MONGODB (OPTIONAL)

1. CONCEPTS OF NOSQL DATABASES

Learn the concepts of NoSQL databases.
Understand the working of Apache HBase.

1 WEEK

2. INTRODUCTION TO APACHE HBASE

3. HBASE PYTHON API

4. COMPARISON OF NOSQL DATABASES

7. DATA WAREHOUSING (OPTIONAL)

1. INTRODUCTION TO DATA WAREHOUSE AND DATA LAKES

Understand the intricacies behind designing a data warehouse and a data lake for use case(s).

O WEEK

2. DESIGNING DATA
WAREHOUSING FOR AN ETL
DATA PIPELINE

3. DESIGNING DATA LAKE FOR AN ETL DATA PIPELINE

8. DATA INGESTION WITH APACHE SQOOP AND APACHE FLUME

1. INTRODUCTION TO DATA INGESTION

2. STRUCTURED DATA INGESTION WITH SQOOP

3. UNSTRUCTURED DATA INGESTION WITH FLUME

Get familiar with the challenges involved in data ingestion. Use Sqoop and Flume to ingest structured and unstructured data into Hadoop.

1 WEEK

9. MAPREDUCE PROGRAMMING ASSIGNMENT

1. PROBLEM STATEMENT AND SAMPLE DATASET

Practise MapReduce Programming on a Big Dataset.

1 WEEK

2. SOLUTION

COURSE 4 - DATA ENGINEERING - II

1. HIVE & QUERYING

1. FUNDAMENTALS OF APACHE HIVE

2. WRITING HQL FOR DATA ANALYSIS

3. PARTITIONING AND BUCKETING WITH HIVE

Manage and query a data warehouse with Apache Hive. Learn to write optimised HQL for large-scale data analysis.

2 WEEKS

2. ASSIGNMENT (OPTIONAL)

1. INTRODUCTION, PROBLEM STATEMENT AND GRADING RUBRICS

Solve an assignment to brush up the skills learnt so far.

O WEEK

3. AMAZON REDSHIFT

1. DATA WAREHOUSING WITH REDSHIFT

Learn to deploy a Redshift cluster and use it for querying data.

1 WEEK

2. ANALYSE DATA WITH REDSHIFT

4. INTRODUCTION TO APACHE SPARK

1. SPARK ARCHITECTURE

Get introduced to Apache Spark, a lighting fast big data processing engine.

1 WEEK

2. RDD, DATAFRAME API, SPARK SQL

5. PROJECT: ETL DATA PIPELINE

1. INTRODUCTION AND PROBLEM STATEMENT Make use of Sqoop, Redshift & Spark to design an ETL data pipeline.

2 WEEKS

2. GRADING RUBRICS AND SUBMISSION

6. AWS CLOUD INFRASTRUCTURE (OPTIONAL)

1. THE AWS CLOUD PLATFORM

Do a deep dive into AWS Cloud.

O WEEK

- 2. BUILDING AND DEPLOYING VIRTUAL MACHINES
- 3. AWS CLOUD STORAGE SOLUTIONS
- 4. APPLICATION DEPLOYMENT
- 5. CLOUD ADMINISTRATION AND SECURITY
- 6. LOAD BALANCING AND BACKUP STRATEGIES
- 7. CLOUD AUTOMATION

COURSE 5 - DATA ENGINEERING - III

1. OPTIMISING SPARK FOR LARGE-SCALE DATA PROCESSING

1. RUNNING SPARK ON MULTINODE CLUSTER

Use PySpark to create large-scale data processing applications.

1 WEEK

2. SPARK MEMORY & DISK OPTIMISATION

3. OPTIMISING SPARK CLUSTER ENVIRONMENT

2. APACHE FLINK(OPTIONAL)

1. INTRODUCTION TO APACHE FLINK

Get Introduced to Apache Flink and learn query batch data.

O WEEK

2. BATCH DATA PROCESSING WITH FLINK

3. STREAM PROCESSING WITH APACHE FLINK

4. SQL API

Use DataStream API to create a stream

processing application.

3. REAL-TIME DATA STREAMING WITH APACHE KAFKA

1. INTRO TO REAL-TIME DATA PROCESSING ARCHITECTURES

Understand the producer-consumer architecture of Apache Kafka. Learn to set up a Kafka cluster for managing real-time data.

1 WEEK

2. FUNDAMENTALS OF APACHE KAFKA

3. SETTING UP KAFKA
PRODUCER AND CONSUMER

4. KAFKA CONNECT API & KAFKA STREAMS

4. REAL-TIME DATA PROCESSING USING SPARK STREAMING

1. SPARK STREAMING ARCHITECTURE

Learn about the real-time data processing architecture of Apache Spark. Build Spark Streaming applications to process data in real-time.

1 WEEK

2. SPARK STREAMING APIS

3. BUILDING STREAM
PROCESSING APPLICATION
WITH SPARK

4. COMPARISION BETWEEN SPARK STREAMING AND FLINK

5. ASSIGNMENT (OPTIONAL)

1. INTRODUCTION, PROBLEM STATEMENT AND GRADING RUBRICS

Solve an assignment to brush up on the skills learnt so far.

O WEEK

6. BUILDING AUTOMATED DATA PIPELINES WITH AIRFLOW

1. FUNDAMENTS OF AIRFLOW

Automate Data Pipelines with Airflow.

1 WEEK

2. WORKFLOW MANAGEMENT WITH AIRFLOW

3. AUTOMATING AN ENTIRE DATA PIPELINE WITH AIRFLOW

7. ANALYTICS USING PYSPARK

1. EXPLORATORY DATA
ANALYSIS WITH PYSPARK

Use PySpark to do EDA and Predictive Analysis using Spark's ML library.

1 WEEK

2. PREDICTIVE ANALYSIS WITH SPARK MLLIB

8. PROJECT: REAL-TIME DATA PROCESSING

1. INTRODUCTION AND PROBLEM STATEMENT

Build an end-to-end real-time data processing application using Spark Streaming and Kafka.

1 WEEK

2. GRADING RUBRICS AND SUBMISSION

*The Curriculum is subject to change as per the inputs from university or industry experts

COURSE 6 - CAPSTONE PROJECT

CAPSTONE PROJECT

1. AN OVERVIEW OF THE DOMAIN AND ASSOCIATED CONCEPTS

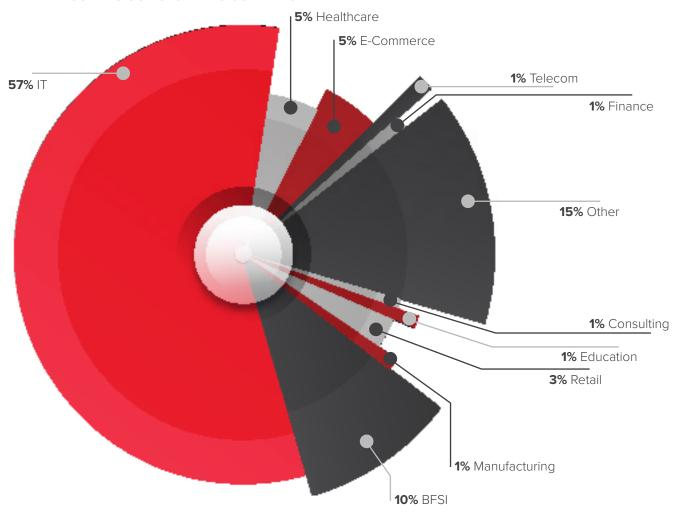
The capstone project will stitch all the components of data engineering together.

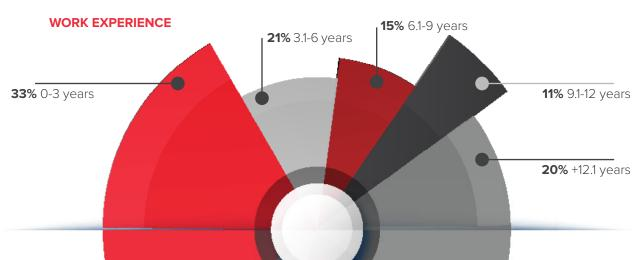
4 WEEKS

- 2. PROBLEM STATEMENT
- 3. EVALUATION RUBRIC
- 4. MID SUBMISSION
- 5. FINAL SUBMISSION
- 6. SOLUTION

Meet the Class

INDUSTRIES OUR STUDENTS COME FROM





Career Support

Jobs on Career Centre

Career Centre offers upGrad jobs across experience levels and CTC ranges.

- Easy apply feature for upGrad hiring partner vacancies.
- Create a resume at profile builder with one click to apply for various jobs.

upGrad Elevate

- Recruitment Drive to connect you with the best talent admirers in the industry
- Get access to a wide range of opportunities and find the perfect job
- Apply your learnings to real industry problems

Interview Preparation

Pre-recorded content on topics such as:

- Profile building, communications, etc.
- Problem-solving approach
- Approaching guesstimates
- Domain-specific interview question bank and much more.

Profile Builder (Al-Powered)

An easy-to-use Resume, LinkedIn and Cover Letter preparation tool.

- Resume Score: Al-Driven Resume Score
- Real-time recommendations to improve
- Match your resume to the JD and check fitment
- LinkedIn Profile Review
- Cover Letter creation

Just-In-Time Interview Prep (JIT)

For upcoming job interviews, JITs are conducted within 48 hours for eligible programs.

- Tailored to the job role and target domain
- Real-time feedback and tips for improvement

High-Performance Coaching

Dedicated coaches working with you to identify best-suited career opportunities.

- Help you define your value proposition
- Lay out a Career Path and help you adhere to your timelines and goals
- Help you with interview preparations, finding jobs in the market, salary negotiations and other preparation as required

Personalised Industry Session

90-minute sessions over the weekend by leading industry experts.

- Session categories: Career, Technical and Communications
- Doubt resolution
- Develop proof of concepts and apply theoretical concepts in the real world
- Assess skill levels
- Peer Networking
- Classroom element
- Business communication sessions and much more

Career Mentorship Sessions

Get personalised career advice through 1-1 sessions with industry experts.

• Goal setting for better employment results

PROGRAM SUMMARY

10 Million+ INR 1.23 CR

Highest Salary Package

433%

Our Alumni Work at

upGrad has a network of over 100 companies that look to recruit graduates from our programs. Some of these well-known companies include:

kotak Kotak Mehindis Prime	PICICI & Lombard	I D F C	Myntra	Microsoft
amazon	accenture High performance. Delivered.	RADIO MIRCHI	HSBC	J.P.Morgan
Capgemini	∜ Quant <mark>zig</mark>	TATA TATA CONSULTANCY SERVICES	Tech Mahindra	RELIANCE MUTUAL FUND
AMERICAN EXPRESS	lenskart	SWIGGY	Infosys	Jio

Career Transitions

Sandeep Varma

Assistant Manager

Assistant Manager Business Analyst(HSBC)

Joseph Jeffrey

Development Engineer

Quality Leader (IKEA of Sweden AB)

Govind

Consultant

Senior Associate Consultant (INFOSYS)

Vandana Maurya

Database Tech Lead

SQL Server Database Administration (Citius Tech Pvt Ltd)

Souvik Mitra

Data Analyst

Business Analyst (Xiaomi)

Deepak Baliya

Software Engineer

Sr Software Engineer (Oak North)

Rohit Ambasta

Data Analyst, Vendor BI (contractual position)

Senior Data Analyst (GE Renewable Energy)) (Oct 2019)

Prateek Aneja

Software Engineer

Machine Learning Consultant (Tardid Technologies)

Experience upGrad Offline



UPGRAD BASECAMPS (PRE-COVID)

Held across all major cities in India, upGrad basecamps bring together learners, faculty and industry experts for a power-packed day of activities, career-building sessions and live group projects. Get to know your peers and faculty and hone your networking skills in an exciting environment.

CAREER FAIRS

Attend regular hiring drives in major cities across India, giving you the opportunity to interview with upGrad's 300+ hiring partners, ensuring you get every opportunity you deserve.





HACKATHONS

Team up and put your learning to use with our offline Hackathons: designed to help you apply concepts and meet, network, and grow!





Hear from Our Learners

Kunwar Alok, Experience: 15+ Years

"You may not believe it, but I had never done coding in my life. I did it during this course and was thrilled to see the outcomes of those codes. Just the way I used to get happy after solving good (tough) maths problem during my school years. Thanks to upGrad for providing a great service to people like us who at the age of 43 can dream of study with budding talents around."





Sachin Aggarwal, Experience: 18+ Years

"Learning with IIITB and upGrad has been an experience like no other. Being an online program, you have your worries about how the program and teaching methods will be. My favourite part about the learning experience has been programming through well-designed and thoughtful content shared by IIITB professors and industry experts on upGrad platforms. Kudos to upGrad."



Sidharth Mahapatra, Experience: 3 Years

"The concepts of R programming and Machine Learning will be taught by Prof. Chandrasekhar Ramanathan and Prof. G Srinivasaraghavan respectively. Both of them have been listed in the top twenty most prominent Data Science academics published by Analytics India Magazine. So you need not worry about the quality of teaching in this program."

Harkirat Dhillon, Experience: 8 Years

"A dedicated studying regime is the key to be successful and pass the program. This program will help build a strong foundation for a successful transition into Data Science. Additionally, participating in Hackathons and Kaggle competitions to solve real-world problems will definitely give you an edge and land a job if one is willing to work hard."





Shravani Shahapure, Experience: 16 Years

"For someone who really wants to pursue a career in the field of Data Science, it is worth opting for the complete course by IIITB and upGrad. IIITB and upGrad's online program on Data Science gives many opportunities and develops students for their future as they provide the best professors, thought-provoking assignments and case studies."

Sagar Tekwani, Experience: 2 Years

"A very well-structured and well-balanced program content which you won't get in other programs/nano-degrees. Being a beginner in DS, I found the structure of the Executive PG Programme from IIITB and upGrad most helpful. They even teach you most of the prerequisites with prep sessions before you even start the course. Being a working professional, it was neither too difficult nor too easy to keep up with the pace of the course."





Program Details and Admission Process

PROGRAM DURATION AND FORMAT

12 Months | Blended

PROGRAM START DATES

Please refer to the website for program start dates. www.upgrad.com/data-science-pgd-iiitb/

PROGRAM FEE

Please refer to the program page for update fee details

ELIGIBILITY

Bachelor's Degree with 50% or equivalent passing marks. No coding experience is required.

WEEKLY COMMITMENT (12-15 hours/week)



SELECTION PROCESS



STEP 1: Selection Test

Fill out an application and take a short 17-minute online test with 11 questions.

STEP 2: Review and Shortlisting of Suitable Candidates

Our faculty will review all applications, considering the educational and professional background of an applicant and review the test scores where applicable. Following this, Offer Letters will be rolled out so you are assured of a great peer group to learn and network with.

STEP 3: Enrollment for Access to Prep Content

Make a quick block payment with assistance from our loan partners where required, receive immediate access to the prepped content and begin your upGrad journey.

FOR FURTHER INFORMATION, CONTACT

admissions@upgrad.com 1800 210 2020 We are available 24*7 Disclaimer: Program fee and payment options are subject to change. Please refer to the website for updated details or speak to our admission counsellor.